

BSN Pre-Licensure Orientation



WELCOME & PRAYER



I am a nurse...



Dr. Lisa Smith, Dean



Leadership

- Dean of College of Nursing & Health Care Professions
 - Dr. Lisa Smith, PhD, RN, CNE
- Associate Dean of Pre-Licensure Nursing
 - Trina Staton, MSN, RN
- Assistant Dean of Pre-Licensure Nursing
 - Heather Ziemianski, MBA, MSN, RN, CNEcl, CHSE
- Pre-Licensure Instructional Director
 - Dr. Sue Green, JD, MSN, RN
- Director of Lab
 - Vanessa Slaughter, MSN, RN
- Executive Director of College Operations
 - Zachariah Mikutowicz, MBA, MSL
- Clinical Operations Manager
 - Dietra McCroy, MSN, RN

- NCLEX Success Director
 - Amy Leach, MSN, RN
- Undergraduate Program Manager
 - Kurt McDonald, MBA
- Program Manager
 - Milana Chung, MBA
- Administrative Assistant
 - Robyn Poynter





Lorinda Baldwin MSN, RN

NSG-300



Vincent Chapman MSN, RN



Dietra McCroy MSN, RN





Carol Haynes MSN-Ed, RNC

NSG-310



Felita Wash-White MSN, RN



Lorinda Baldwin MSN, RN



Dietra McCroy MSN, RN



Jelyne Capulong MSN, RN



Shirley Fraser-Webster MSN, RNC-OB, C-EFM

Copyright 2009. Grand Canyon University.





Ginny Villanueva MSN, RN-BC

NSG-316



Kori Fine MSN, RN



Shirley Fraser-Webster MSN, RNC-OB, C-EFM







Jen Womeldorf MSN, RN



Kori Fine MSN, RN



Level 1 Lab Faculty



NSG-300

&

NSG-316



Amy Nichols MSN-Ed, RN

Sharon Wadsworth MSN-Ed, RN




Level 1 Clinical Faculty



Jessica Aspell MSN, RN

NSG-300CC



Kristy Andrade MSN, RN



Immersive Simulation Team



Denise Matus, Brandon Boeckholt, Stacy Overton, Garrett Fietz, Anna Conley, Lynn Sapp & Jennifer Gonzalez (not pictured: Carolyne Pothast, Ronald Ricks, Diana Goulart & Christa Jaramillo)



OFFICE OF FIELD EXPERIENCE



Office of Field Experience

Field Clinical Counselors



Heather Marks



Josh Rope

Office of Field Experience

• The Office of Field Experience (OFE) offers support to students who have clinical experiences

• Students will have clinical experiences in Levels 1-4

- Each student will be assigned a Field Clinical Counselor
 - Assists students with required procedures & documentation prior to starting clinical experiences

Health/Safety & Immunization

- All nursing students are required to provide immunization documentation & keep it up to date
- Your Field Clinical Counselor will provide relevant information & procedures prior to clinical experiences.
- Failure to comply will result in clinical restricted status (not allowed to go to the site), which can result in clinical/course failure

Health/Safety & Immunization

- Students will be using My Clinical Exchange (mCE)
- Completing mCE requirements on time is mandatory
- Failure to complete mCE requirements will prevent access to the clinical site, which will affect clinical grades & can result in clinical/course failure
- Be proactive & work with your Field Clinical Counselor to complete required steps & documentation prior to the established deadline (Clinical Ready!)
- Every site has their own requirements and if students are placed at a facility that requires this, they will be notified by OFE in order to meet clinical compliance.



STUDENT SERVICES COUNSELORS

Student Services Counselors

- Students are expected to work with their Student Services Counselors (SSCs) in order to be financially cleared, scheduled, & ready to start prior to each semester
- Includes completion of all required forms & documents in a timely manner
 - Method of Payment
 - FAFSA
 - Verification documents, if applicable
 - Payment plan setup
 - Housing
 - Any additional requirements not listed



LEVEL 1 OVERVIEW

Level 1 Courses

Level 1 Courses		
NSG-300	Foundations of Nursing	4 credits
NSG-300C	Foundations of Nursing Clinical	2 credits
NSG-310 (TO)	Introduction to Professional Nursing	3 credits
NSG-316	Health Assessment	4 credits
NSG-318	Introduction to Pharmacology	3 credits

Break Time

Please take **5 minutes** for a quick break... (*Mute everyone*)

- Stretch
- Use the restroom
- Drink some water
- Get a snack



CLINICAL/LAB EXPECTATIONS & PROFESSIONALISM



Expectations & Professionalism

- Get some rest
- Be on time
- Be professional
- Know the dress code
- Eat breakfast

- Stay hydrated
- Stay positive
- Stay engaged
- Be prepared
- Practice self-care

Expectations & Professionalism

When communicating with anyone about anything, please ensure to include the following:

- Your First and Last Name
- Your Student ID #
- Your Level
- Your Cohort
- Your Course
- Your Professor's Name
- Your Contact Information
- Well-Detailed Description of the Issue/Question

Health & Safety Expectations

Expectations for Lab, Sim, & Clinical

- Personal Protective Equipment (PPE)
- Temperature Check
- Hand Hygiene
- A cloth or surgical mask will be required for entrance into your assigned labs and simulations.



• Students will sign-up for N-95 mask fit testing to be used in the faceto-face clinical setting at:

https://www.signupgenius.com/go/409044daea72aa3fa7-respirator2

- You will be responsible for maintaining this equipment.
- To provide better face and eye protection, a face shield should have crown and chin protection and wrap around the face to the point of the ear.
- Appropriately fitted, indirectly-vented goggles with a manufacturer's anti-fog coating provide the most reliable practical eye protection from splashes, sprays, and respiratory droplets.

Expectations & Professionalism

Know your policies!

- Lab, Simulation, and Clinical Safe Practice Guidelines
- Bodily Fluids Exposure and/or Injury During Field Experiences
- Communicable Disease Policy
- Clinical & Lab Attendance and Participation Policy
- Clinical, Lab, and Simulation Tardy Policy
- Immersive Simulation Rules
- Policy for Student Substance Screening
- Clinical Restriction Policy
- Clinical Face-to-Face Experience
- Fast-Track, Traditional, and Accelerated BSN: Required Prior to Starting NSG and Clinical Coursework

• Appropriate clinical attire is required for skills labs, simulations, and direct patient care clinical rotations

- Make sure to review the Guidelines for Undergraduate Field Experiences for Professional Dress and Behavior Expectations
- Uniforms can be purchased at the main campus <u>Lope</u>
 <u>Shops</u> location or through Apparel Pro at:
 <u>http://www.apparelprousa.com/gcu/</u>



- Grey's Anatomy men's & women's style
- Limited supply; First come first served
- Available upon request at the Lope Shop: (602) 639-7030
- You are able to try before you buy

Lab Kits & Practice Labs

• Lab Kits:

- Will be distributed during the first week of labs
- Contents in lab kit will be used throughout the program
- As students progress to each level, the required supplies will be distributed for those courses

Practice Labs:

- Practice Labs are available by Sign Up Genius
- More information will be given about this in your lab



ADDITIONAL POLICIES & PROCEDURES



Policies & Procedures

Every student is responsible to know & adhere to:

- Standard GCU policies, as outlined in the <u>University</u> Policy Handbook & <u>Supplemental Handbook</u>
- Classroom policies
- Clinical site policies & field experience guidelines.

Tip: Policies & guidelines located in the **Guidelines for Undergraduate Field Experiences Manual** can be found on the CONHCP site.

- Chain-of-Command
- Personal Computer Requirement

Policies & Procedures

Students:

- Will be accountable for the grade earned; faculty will not round scores up
- Must pass each course with a score of 76% or higher
- Course exam average must also be 76%
- Must successfully pass performance-based assessments & med-math assessments at each level in order to progress in the program

Our obligation is to produce safe, effective, ethical nurses & to protect the public from harm

SNA (Student Nurses Association)

SNA Social Media:

- Instagram: purplescrubclub
- Facebook: GCU Student Nurses Association
- Snap: purplescrubclub
- Email: snamaingcu@gmail.com

Break Time

Please take **10 minutes** to take a quick break... (*Mute everyone*)

- Stretch
- Use the restroom
- Drink some water
- Get a snack

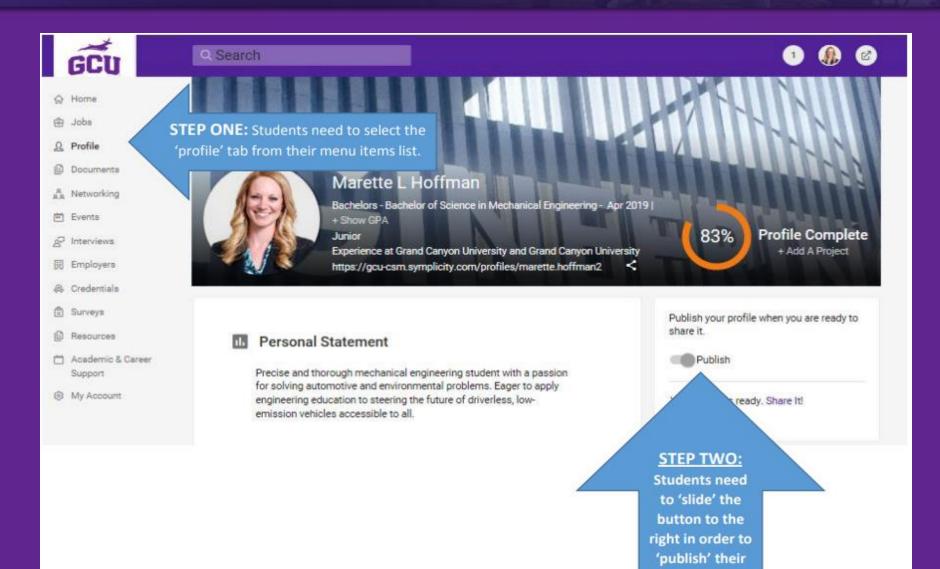


CAREER CONNECTIONS



Career Connections — Why & How can I use this system?

- Create & publish digital portfolio
 - Update it each semester
- Connect to potential employers
- Access to additional resources:
 - ACE Advising
 - Creating/reviewing resume
 - Performing/reviewing mock interview
 - ACE LEAD



profiles.

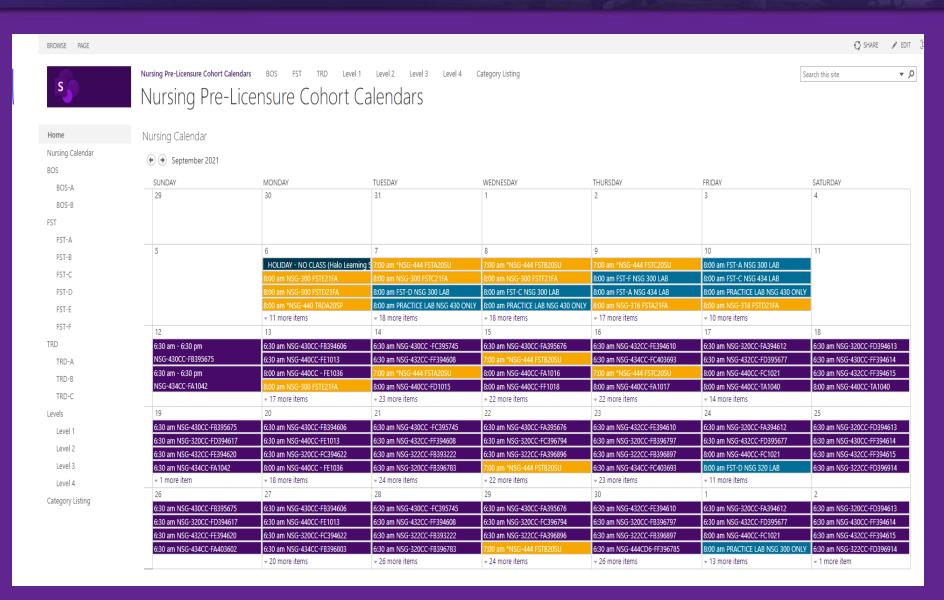


COURSE MATERIALS TEXTBOOKS & LEARNING MATERIALS



- SharePoint Calendars are distributed via email (my.gcu.edu email accounts) one month prior to the semester start (subject to change check frequently)!!!
 - Didactic courses
 - Clinical courses
 - Skills labs
 - Simulations
 - Clinical rotations
 - Lab/Simulation times are variable. Please reference your cohort calendars for roster information (Attachment links)
 - Pending holidays & schedule conflicts, all proctored HESI exams are administered during regular lecture hours
 - Explore More sessions, holidays, & other important events

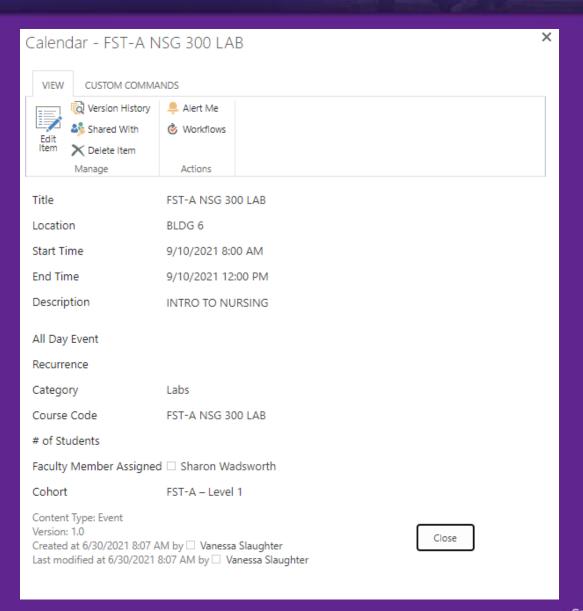






Nursing Pre-Licensure Cohort Calendars Category Listing **₩** Ø Search this site FST-A Calendar September 2021 SUNDAY MONDAY TUESDAY WEDNESDAY THURSDAY FRIDAY SATURDAY 29 5 11 HOLIDAY - NO CLASS (Halo Learning S 8:00 am FST-A NSG 434 LAB 8:00 am - 12:00 pm 8:00 am PRACTICE LAB NSG 430 ONLY FST-A NSG 300 LAB 1:00 pm - 3:00 pm 3:30 am *NSG-320 FSTA21SU FST-A NSG 316 LAB + Add 13 16 6:30 am - 6:30 pm 7:00 am *NSG-444 FSTA20SU 6:30 am - 6:30 pm 8:00 am NSG-440CC-FA1017 6:30 am NSG-320CC-FA394612 NSG-434CC-FA1042 8:00 am FST-A NSG 430 LAB NSG-430CC-FA395676 8:00 am PRACTICE LAB NSG 434 ONLY 8:00 am FST-A NSG 300 LAB 1:00 pm FST-A NSG 316 LAB 8:00 am - 4:00 pm NSG-440CC-FA1016 6:30 am - 6:30 pm 6:30 am NSG-430CC-FA395676 8:00 am NSG-440CC-FA1017 6:30 am NSG-320CC-FA394612 NSG-434CC-FA1042 6:30 am NSG-322CC-FA396896 8:00 am FST-A NSG 434 LAB 8:00 am FST-A NSG 300 LAB 1:00 pm FST-A NSG 316 LAB 8:30 am *NSG-320 FSTA21SU 8:00 am NSG-440CC-FA1016 1:00 pm FST-A NSG 320 LAB 8:30 am *NSG-320 FSTA21SU 27 28 30 2 6:30 am - 6:30 pm 8:00 am PRACTICE LAB NSG 300 ONLY 7:00 am *NSG-444 FSTA20SU 6:30 am NSG-430CC-FA395676 8:00 am NSG-440CC-FA1017 6:30 am NSG-320CC-FA394612 9:00 am - 2:00 pm NSG-434CC-FA403602 8:00 am PRACTICE LAB NSG 300 ONLY 6:30 am NSG-322CC-FA396896 8:00 am practice LAB NSG 300 ONLY 8:00 am practice LAB NSG 300 ONLY POVERTY SIMULATION EVENT - INS 8:00 am NSG-440CC-FA1016 1:00 pm PRACTICE LAB NSG 300 ONLY 8:00 am FST-A NSG 434 LAB 8:00 am FST-A NSG 300 LAB 8:30 am *NSG-320 FSTA21SU 8:00 am PRACTICE LAB NSG 300 ONLY 1:00 pm PRACTICE LAB NSG 300 ONLY 1:00 pm *NSG-430 FSTA21SP







	GRAND CANYON		F NURSING AND H	EALTH	CARE PROFESSIONS		
	Lead Facilitator:				e scanned to Lab Lead Facilitator		
	STUDENT ROSTER						
-1 +		V. 5. /5. N. C. C. C. /1	1.43				
	SIMULATION/LAB EV	ENT:	LEVEL: NSG 300 (Le	vel 1)	COHORT: FST-D		
	Introduction to Nursi	ng					
	DATE:		CAMPUS: MAIN CAMPUS				
	September 7, 2021 8:00 am to 12:00pm						
	STUDENT NAME		SIGNATURE		COMMENTS:		
	1. Student name						
	2. Student name						
	3. Student name						
	4. Student name						
	5. Student name						
	6.						

Halo Learn LMS

- Syllabus, assignment information, & additional resources
- Faculty contact information & announcements (check often)
- All course materials are digital
 - This includes electronic resources, case studies, quizzing tools & e-books
 - If you prefer a print version of your materials, you must purchase at your own expense
 - Elsevier provided a discounted option for their print material bundle. Please reference your *Calendars, Course Materials, and Success Resource Notification* for details
- Remember to post in **All** courses: Didactic, Clinical & Immersive Simulation

Halo Learn

- Accessing Course-Based Content
 - Sherpath (EAQ)
 - HESI Prep Suite (Patient Reviews with RN Case Studies and Practice Tests)

My Evolve

- Elsevier eBook on Vital Source Initial Access
 - Redeem @ http://evolve.elsevier.com/redeem code to be provided in Halo Learn
- Evolve Resources
- HESI Exams and Remediation

Textbooks & Learning Materials

- Elsevier Student Life: Product resources & helpful tips
 - Sherpath
 - Evolve Resources
 - Elsevier eBooks
 - HESI Next Generation
 - Adaptive Solutions

- Evolve Support:
 - **1-800-222-9570**
 - http://evolvesupport.elsevier.com
 - service.elsevier.com/app/overview/evolve/
 - MAKE SURE to get a Ticket #



Know your resources!

RESOURCES FOR SUCCESS

Resources for Success

Methods to be successful throughout your program:

- Develop a plan to use all your resources
- Use the NCLEX Test Plan this is your study guide for NCLEX!
 - More to follow in class (NSG-310 and NCLEX Basics)
- Meet with your faculty when you have questions or need help
- Become self-aware of your strengths and areas of challenge

Resources for Success

- HESI Health Education Systems Inc.
- Standardized Exams
 - Fundamentals
 - Mid-Curricular Exam
 - Medical Surgical
 - Maternal Health
 - Pediatrics
 - Pharmacology
 - Exit (Predictor)
 - CAT (Dress rehearsal for NCLEX)
- **HESI Remediation & Rationales** Included with the exam and read your syllabi for details and expectations

HESI 1000 Club

- The HESI 1000 Club is an award system that recognizes prelicensure nursing students who achieve a score of 1000 or more on the HESI Exam.
- Only one pin per student per exam level will be awarded.

	Pin	Exam
*	Bronze Star	Fundamentals
*	Silver Star	Mid-Curricular
*	Gold Star	Medical Surgical
4	Nightingale Lamp and Certificate of Achievement	Exit
A TOP OF THE PROPERTY OF THE P	Super Star	1,000 achieved for all four exams

Resources for Success

• Preparation for HESI:

- HESI Case Studies
- HESI Patient Reviews
- HESI Practice Tests
- Elsevier Adaptive Quizzing
- HESI Comprehensive Review Book

• Other tools:

- Simulation Learning Systems
- Clinical Skills for Nursing Videos
- SimChart
- Sherpath

Resources for Success

• Resources:

- Explore More Sessions
- Academic and Career Excellence Centers (ACE)
 - Email address: <u>ace@gcu.edu</u>
 - Roadrunner
- Student Success Center
 - Link: https://www.gcumedia.com/lms-resources/student-success-center/v3.1/#/colleges/CoNHCP
 - Pre-Licensure Resource Page
- Faculty Office Hours
- NCLEX Success Director (Amy Leach)





Strive to Thrive in Nursing School

Two Part Zoom Inservice presented by NCLEX Success Manager

Part 1 -

https://amyleachsuccess.as.me/mainstrive1


Part 2 -

https://amyleachsuccess.as.me/maintest



Learn Tips and Strategies for Success





Learn How to Thrive in Nursing School

Break Time

Please take **5 minutes** for a quick break... (*Mute everyone*)

- Stretch
- Use the restroom
- Drink some water
- Get a snack



Pre-Licensure Level 1 Nursing Checklist

Please review the following list of items to ensure you are prepared to begin your journey to become a GCU BSN prepared nurse. Please complete all recommended items prior to the first day of the semester:

- Connecting Classroom Theory to Real Life Experience
- Elsevier Profile
- Headshot for ID Badge & Career Connections Link
- Lab Kit, Scrubs, Shoes & Stethoscope
- N-95 Mask Fitting
- Personal Health Insurance
- Policies and Expectations
- Semester Calendars
- Social Media Policy



REFLECTION

- Your program will present you with new challenges designed to help you grow into an elite & highly valued profession. Stay positive & committed to achieving your goals!
- Take 2 minutes, reflect, & ask yourself... "What are my next steps? Do I feel confident that I am fully prepared to start Level 1 of the program on day one? If not, what other questions do I need to ask <u>before</u> I leave today so that I can feel confident?"

Questions After Today's Presentation

Please contact:

- 1. Field Clinical Counselor (FCC) Matters concerning immunizations, compliancy, mCE, etc.
- 2. Student Services Counselor (SSC) Student life: financial aid, housing, scheduling, etc.
- 3. Faculty For classroom/content-specific questions



SEMESTER BLESSING & & ELSEVIER TEAM RESOURCE OVERVIEW